



# 2016 MEASURE B PROGRAM MANUAL

September 2021











### Purpose

This program manual serves as a living document for the cities and the County of Santa Clara (referred as "Member Agencies" hereafter) with information on:

- General Program Guideline
  - Project eligibility, funding, requirements
- Project Oversight
- Subcategory Program Structure & Process
- Required Documentations

### How to use this document?

- On the main menu (next page), you can click on the category icon/name to find its information.
- You can always click on the button on the bottom right of each page to go back to the main menu.
- On the cover page of each program category, you can click on the underlined texts to find relevant program information.



# **Program Category Menu**



Administration



**BART Phase II** 



Bicycle & Pedestrian



Caltrain Corridor
Capacity
Improvements



<u>Caltrain Grade</u> <u>Separation</u>



<u>County</u> <u>Expressways</u>




<u>Highway</u> <u>Interchanges</u>



Local Streets & Roads



State Route 85 Corridor



<u>Transit</u> Operations

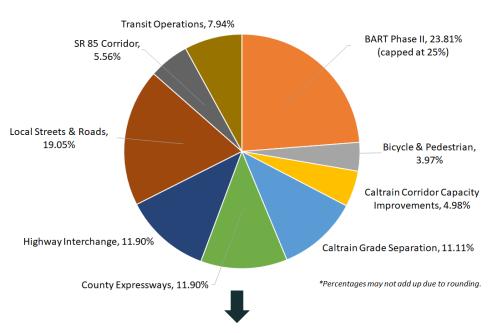


# Administration

- Program Tax Revenues & Program Allocation
- <u>Program Categories</u>
- 10-Year Program and Biennial Budget Principles
- <u>Project Readiness Criteria</u>
- Agency Resources

# Program Tax Revenues and Program Allocation

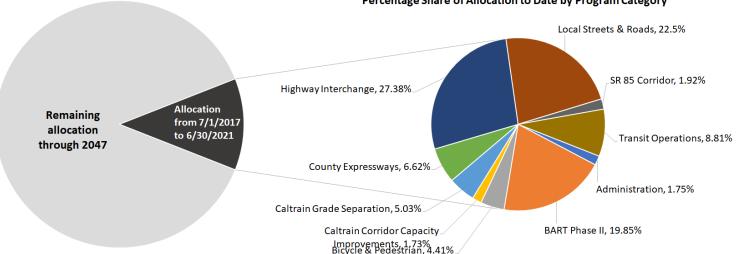
#### Percentage Share of Program Tax Revenues by Program Category



### **PROGRAM TAX REVENUES**

Tax revenues received for the 30-year life of the tax, including any interest or other earnings thereon, less any funds necessary for satisfaction of debt service and/or cost of borrowing and costs of program administration and oversight, such as costs of grant administration and financial management.







# **Program Categories**

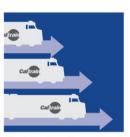
Need/Capacity
Program Categories







Caltrain Grade Separation



Caltrain Corridor Capacity



Highway Interchanges



County Expressways



SR 85 Corridor

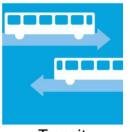
Formula Based Program Categories



Local Streets & Roads



Bicycle & Pedestrian



Transit Operations



# 10-Year Program and Biennial Budget Principles

- Comply with the language of the ballot measure (including any amendments approved pursuant to the ballot language).
- Invest in all nine program categories throughout the 10-year period, as long as funding remains available in the program category, with the understanding that there may not be allocations in all categories annually.
- Apply ballot-established ratios to Formula-based programs on an annual basis.
- Apply Board-approved project readiness selection criteria to Need/Capacity-based programs for projects to be included in the 10- year Program and Biennial Budget and apply specific project prioritization processes for each program consistent with the 25% cap of Program Tax Revenues on the BART Phase II program category and the ratios applicable to each category.
- Use financing tools, subject to approval by the VTA Board of Directors, to make funding available when projects are ready, subject to available financing capacity.
- Explicitly and transparently consider opportunities from external funders.



# Project Readiness Criteria for Need/Capacity-based Programs

The VTA Board of Directors approved three Project Readiness Criteria as scheduling tools for all the <u>Need/Capacity-based program categories</u> to determine when a project is ready to be included in the 10-year Program and the Biennial Budget:

Criterion	Definition	Example
Criterion #1: Project delivery status	Allocations for projects in the 10-year Program will be based on project delivery phases and completion of each phase. Projects must complete prior delivery phase(s) as a prerequisite for allocation of funds in a Biennial Budget for the next phase.	A project for which design funding is requested in the Biennial Budget would need to have completed the environmental phase and have the environmental document approved by the appropriate governing body.  A project may be included in the 10-year Program for a specific project delivery phase even if it is not included in the Biennial Budget.
Criterion #2: Funding status	Project must have non-2016 Measure B match funds identified for inclusion in the 10-year Program and secured for a Biennial Budget allocation.	A project for which design funding is requested in the Biennial Budget would need to have non-2016 Measure B funds identified in the project sponsor's adopted budget for the design period. If the project is requesting design funding for the 10-year Program, that project must identify a funding plan for the remaining phases of the project.
Criterion #3: Partner agency /community support	Partner agencies must be identified for inclusion in the 10-year Program. Community, permitting agency and partner agency support must be demonstrated for a Biennial Budget allocation.	A project for which design funding is requested in the Biennial Budget must have letters of agreement or memoranda of understanding executed with all partner agencies that support the continued development of the project, and legal challenges impacting the project schedule must be resolved before funding is approved in the Biennial Budget. If the project is requesting design funding in the 10-year Program, all partner agencies involved with the project must be identified.



## **Agency Resources**

### **BRANDING**

- Partner agencies are required to use VTA's 2016
   Measure B logo in their collateral materials. The logo is available in multiple formats.
- 2016 Measure B Branding Guide can be found here:

https://www.vta.org/projects/funding/2016-measure-b#accordion-2016-measure-b-logos

### 2016 MEASURE B TRANSPARENCY WEBSITE

- Visit <u>2016measureb.vta.org</u> for financial details about the projects, funding categories and areas you care about most.
- The site provides a window into the measure's revenue and expenditures, one more example of VTA's commitment to transparency.

### **TEMPLATES AND REPORTING FORMS**

Templates and reporting forms mentioned in this Program Manual can be found here:

https://www.vta.org/projects/funding/2016-measure-b#accordion-templates-and-reporting-forms

# Capital Projects Complete Streets Checklist Capital Projects Complete Streets Checklist Tips Project Management Plan Template Project Quarterly Progress Reporting Form Local Streets & Roads Annual Documentation Templates Program of Projects Pavement Program: Complete Streets Self-Declaration Form Pavement Program: Annual Reporting Form Congestion Relief: Annual Reporting Form Bicycle & Pedestrian Education and Encouragement Annual Documentation Templates Annual Reporting Template Program of Projects



## **BART Phase II**

- General Guideline
- Project Oversight





### BART Phase II General Guideline

### PROJECT ELIGIBILITY

Project delivery of BART Phase II, including all project phases from planning to construction. The program includes four station projects:

- 1. Alum Rock/28<sup>th</sup> Street Station
- 2. Downtown San Jose Station
- 3. San Jose Diridon Station
- 4. Santa Clara Station

### **REQUIREMENT**

- Compliance with BART Phase II Guidelines
- 2. Each of BART Phase II stations is considered as an individual capital projects and must comply with VTA's Complete Streets Reporting Requirements.

### **ESTIMATED FUNDING**

- 23.81% of Program Tax Revenues.
- The funding is also capped at a maximum of 25% of Program Tax Revenues.

# **General Oversight**

### HIGH LEVEL OF OVERSIGHT


- 2016 Measure B Program Office will perform high level of oversight in each BART Phase II station project.
- FTA will conduct independent project oversight for each BART Phase II station project.

### **DOCUMENT CHECKLIST**

Submit the following documents per project:

- ☐ Capital Project Complete Streets Checklist
- Project Management Plan
- ☐ Funding Plan
- Quarterly Progress Reports
- □ Reimbursement Request (ongoing)

Requirement	High Oversight
Complete Streets Checklist	Per project phase
Project Management Plan	Required
Develop with VTA	✓
Staffing Plan	✓
• Schedule	✓
Contracting Plan	✓
Risk Assessments	✓
Funding Plan	Required
Project Team Meetings	Monthly
Written Progress Reports	Quarterly
Present at VTA Committees as needed	Required



# Bicycle & Pedestrian

- General Guideline
- General Oversight
- Education & Encouragement
  - Program Structure
  - Eligible Use of Funds
  - Program Process
  - o <u>Annual Documentation</u>
  - Example Projects
  - Example Metrics
- Capital Projects
  - Program Structure
  - Program Process
- Planning Studies
  - Program Structure
  - o <u>Program Process</u>



# Bicycle & Pedestrian Program General Guideline

### PROJECT ELIGIBILITY

- Bicycle and pedestrian projects of countywide significance identified on Attachment A of 2016 Measure B.
- Bicycle and pedestrian educational programs such as Safe Routes to Schools, are eligible for funding.

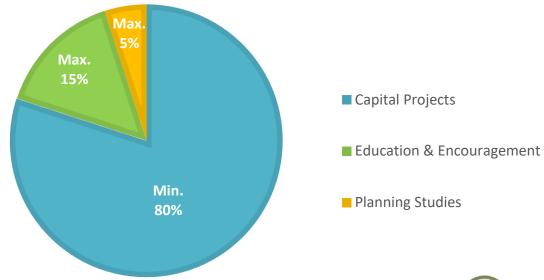
### **DISTRIBUTION**

• Funds will be distributed on a 2-year cycle.

### **ESTIMATED FUNDING**

• 3.97% of Program Tax Revenues

Breakdown of Bicycle & Pedestrian Subcategory Funding



# **General Oversight**

### **LOW LEVEL OF OVERSIGHT**

- In general, 2016 Measure B Program
   Office will perform low level of oversight
   for this program category.
- Please refer to document checklist for each Bicycle & Pedestrian program subcategory.

Requirement	Low Oversight for Programmatic Categories
Executed Agreement	Master funding agreement
Complete Streets Checklist	Annually
Project Management Plan	Optional
Funding Plan	Optional
Project Team Meetings	Semi-annually, at minimum
Written Progress Reports	Annual status report
Submit Invoices	Annually, at minimum
Present at VTA Committees as needed	Required

# Education & Encouragement – Program Structure

### **ALLOCATION**

- Allocate \$250k to County and VTA for countywide coordination.
- Allocate \$10k minimum per city.
- The cities that would've received over \$10k by straight population percentage formula (of all jurisdictions) then split the remaining amount by population percentage.

### **ELIGIBLE ACTIVITIES**

Eligible program activities include, but are not limited to:

- ✓ Organization and Implementation of K-12 Safe Routes to Schools programs and activities, Vision Zero programs, board and safety campaigns, open streets events, bicycle/pedestrian community events, and crosswalk stings or other activities that educate roadway users on traffic laws.
- ✓ Creation and implementation of active transportation marketing
- ✓ Development and distribution of bike/walk maps
- Education of walking and bicycling skills to adults and children.
- ✓ Working with law enforcement officials on traffic laws related to biking and walking.
- ✓ Purchase and distribution of bicycle/pedestrian safety equipment in education/encouragement activities.
- Purchase and distribution of incentives for education/encouragement activities.
- ✓ Any other program or activity approved by VTA in writing.

# Education & Encouragement – Eligible Use of Funds

### **ELIGIBLE USE OF FUNDS**

Eligible use of funds must satisfy **all** four conditions:

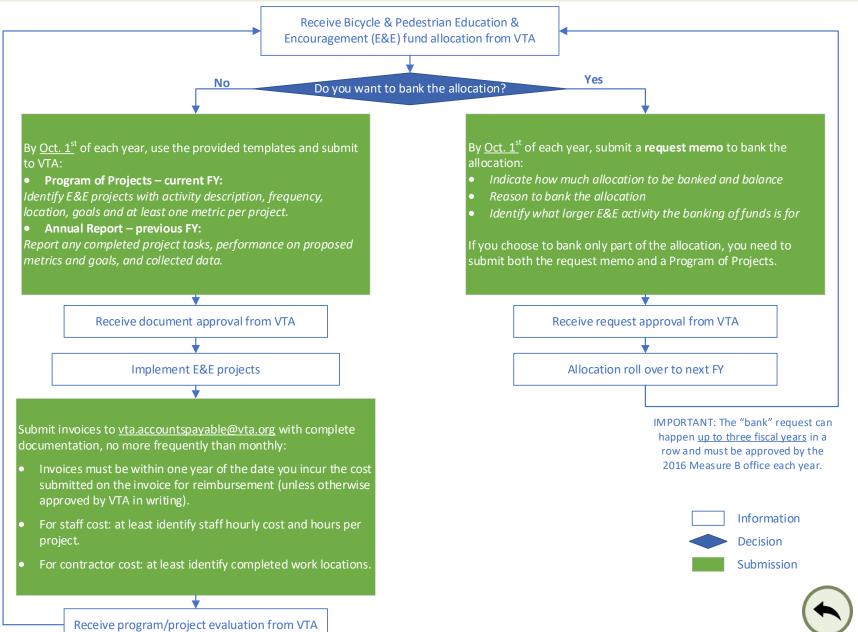
- 1. Are a staff cost or direct cost for the Member Agency;
- Are being incurred by the Member Agency in connection of a project provided that VTA has pre-approved such project;
- 3. Are not related to a capital improvement; and
- 4. Were not incurred prior to July 1, 2017.

### **INELIGIBLE USE OF FUNDS**

### Examples:

- Bike/ped infrastructure: any fixed bicycle amenities
- × Training for Member Agency staff
- × Utilities
- × Food for participants at bike/ped education classes
- × Business costs

# Education & Encouragement – Program Process



# Education & Encouragement – Annual Documentation

### **DOCUMENT CHECKLIST**

	nual Program of Projects (Due Oct. 1 of each
Col Red	nual Report (Due Oct. 1 of each year) lected metrics and project data (if any) quest memo to bank E&E allocation (Due Oct. 1 pplicable):
	Letter must be signed by the director or
	equivalent position. Indicate allocation amount to bank and balance.
	Reason of banking the allocation.
Rei	mbursement Request (ongoing):
	Cover letter
	Identify the fiscal year for request, allocation amount and balance
	Consultant/vendor invoices: you must identify that it is for the E&E effort and
	include proof of payment Staff costs: you must identify the corresponding E&E projects, with information
	of staff/position, hours, rate and date. Format can be your standard accounting system format, but not in excel file.

### **TEMPLATES** LOOK LIKE THIS:

	20XX - June 30, 20XX						
Submit a draf     After approve     Any attachme	orm in Microsoft Word. Make sure y fit to VTA for review and approval. al, go to "file" and "Save as" to save ents to this document should be ma nal version in PDF to VTA as official	this file as PDF.	Please do not pri	nt to PDF because it will no aracter recognition.	it preserve the docum	ent accessibility.	
Project Title	Project Activities Description	Project Locations	Frequency	Project Goals	• Prop	osed Evaluation Metrics*	
Example: Online media safety campaign	Develop clear and direct campaign slogans, and design marketing materials.     Advertise campaign through online articles and news.	Online	Annually	<ul> <li>Increase awareness of responsibilities of ped bicyclists and motoris improve behaviors.</li> </ul>	estrians, people	t reach: number of taking the pledge	
		1				MEASURE B	
. Instruction ubmit this form in PDF rovide a progress upda	2016 Measure B Bicycle & Pedest on & Encouragement Program Ann format to <u>2016MeasureBillinta ora</u> by Oct te for the 2016 Measure B Bicycle & Ped	rian ual Reporting	ear to &	What p     Please fill in the	Education & Encourag	e B Bicycle & Pedestriar gement Program Annual during the reporting perior ar proposed Program of Proj	Reporting
I. Instruction ubmit this form in PDF ovide a progress upda ncouragement (EE) pro	on & Encouragement Program Ann format to 2016MeasureB@vfa.org by Oct te for the 2016 Measure B Bicycle & Ped- ogram.	rian ual Reporting	ear to	What p     Please fill in the     table as needer	Education & Encourage rojects did you work on table below based on you f.	e B Bicycle & Pedestriar ement Program Annual during the reporting periou or proposed Program of Proj	Reporting d? lects. You may expand the
. Instruction  ubmit this form in PDF ovide a progress upda necouragement (EE) pro	on & Encouragement Program Ann format to 2016MeasureB@vfa.org by Oct te for the 2016 Measure B Bicycle & Ped- ogram.	rian ual Reporting	near to &	What p     Please fill in the	Education & Encourage rojects did you work on table below based on you f.	e B Bicycle & Pedestriar rement Program Annual during the reporting perior	Reporting  d?  lects. You may expand th  Did you achieve project Goals?
Instruction  Ibmit this form in PDF  pride a progress upda  accuragement (EE) pro  General information  unisdiction	on & Encouragement Program Ann format to 2016MeasureB@vfa.org by Oct te for the 2016 Measure B Bicycle & Ped- ogram.	rian ual Reporting	near to &	What p     Please fill in the     table as needer	Education & Encourage rojects did you work on table below based on you f.	e B Bicycle & Pedestriar ement Program Annual during the reporting periou or proposed Program of Proj	Reporting d? lects. You may expand the
Instruction binit this form in PDF builde a progress upda couragement (EE) pro General informatic urisdiction tate of Submittal	on & Encouragement Program Ann format to 2016MeasureB@vfa.org by Oct te for the 2016 Measure B Bicycle & Ped- ogram.	rian ual Reporting	near to &	What p     Please fill in the     table as needer	Education & Encourage rojects did you work on table below based on you f.	e B Bicycle & Pedestriar ement Program Annual during the reporting perior or proposed Program of Proj	Reporting  d?  lects. You may expand th  Did you achieve project Goals?
Instruction Ibmit this form in PDF builde a progress upda couragement (EE) pro General informatic unisdiction late of Submittal contact – Name/Title	on & Encouragement Program Ann format to 2016MeasureB@vfa.org by Oct te for the 2016 Measure B Bicycle & Ped- ogram.	rian ual Reporting	near to 6	What p     Please fill in the     table as needer	Education & Encourage rojects did you work on table below based on you f.	e B Bicycle & Pedestriar ement Program Annual during the reporting perior or proposed Program of Proj	Reporting  d?  lects. You may expand th  Did you achieve project Goals?
Instruction  Ibmit this form in PDF  boild a progress upda  couragement (EE) pro  General informatic  unsidiction  tate of Submittal  contact – Name/Title	on & Encouragement Program Ann format to 2016MeasureB@vfa.org by Oct te for the 2016 Measure B Bicycle & Ped- ogram.	rian ual Reporting	near to &	What p     Please fill in the     table as needer	Education & Encourage rojects did you work on table below based on you f.	e B Bicycle & Pedestriar ement Program Annual during the reporting perior or proposed Program of Proj	Reporting  d?  lects. You may expand th  Did you achieve project Goals?
Instruction bont this form in PDF bovide a progress upda cooragement (EE) pri General informatic unrisdiction sale of Submittal contact – Name/Title mail	on & Encouragement Program Ann format to 2016MeasureB@vfa.org by Oct te for the 2016 Measure B Bicycle & Ped- ogram.	rian ual Reporting	near to 8.	What p     Please fit in the     table as neede     Project Tale	Education & Encourage rojects did you work on a table below based on you.  Completed Project Tasks (What, where, where)	a B Bicycle & Pedestriar ement Program Annual during the reporting periods or proposed Program of Prof proposed Program on the proposed medica?	Reporting  17  lects. You may expand the Control of Con
I. Instruction ubmit this form in PDF provide a progress upda progress prog	on & Encouragement Program Ann format to 2016/Assessor/Biglists as by Oct to for the 2016 Measure B Broycle & Ped m.	rian ual Reporting	near to &	What p Hease Si in the table as neede     Freget Title  3. Please	Education & Encourag rojects did you work on is table below based on you Completed Project Tasks (Max. when, where)	e B Bicycle & Pedestriar ement Program Annual during the reporting perior or proposed Program of Proj	Reporting  17  lects. You may expand the Control of Con
I. Instruction  John Struction  John Struction	on & Encouragement Program Ann format to 2515/season Bigsta and by CO to the 2015 Meason Billioyde & Ped to the 2015 Meason Billioyde & Ped to	rian ual Reporting	neer to &	What p Hease Si in the table as neede     Freget Title  3. Please	Education & Encourag rojects did you work on is table below based on you Completed Project Tasks (Max. when, where)	e B Bicycle & Pedestrial ement Program Annual during the reporting period proposed Program of Program or proposed Program or proposed program or proposed medica?	Reporting  17  lects. You may expand the Control of Con
Instruction bmit this form in PDF solide a progress update couragement (EE) pri General informatic arridction afte of Submittal onfact – Name/Title mail hone location to date esimbursement receive date emissing allocation missing allocation flags of the price of the price determining allocation flags of the price fl	on & Encouragement Program Ann format to 2315Assaure Big-sta croi by Oc les for the 2015 Measure B Boycle & Ped H. H. H	rian ual Reporting	near to 6.	2. What p Hease Min the labe are noticed for the labe are noticed for the labe are noticed for the labe are not the labe are not the labe are not la	Education & Encourag rojects did you work on is table below based on you Completed Project Tasks (Max. when, where)	B Bicycle & Pedestrian sement Program Annual suring the reporting period suring the reporting the suring suring the suring the suring the suring suring the suring the suring the suring suring the suring the suring the suring the suring suring the suring th	Reporting  17  lects. You may expand the Control of Con
Instruction     Instructi	on & Encouragement Program Ann format to 2015/seasure/Baysia.org by 0.0 in for the 2016 Measure & Boycle & Ped in for the 2016 Measure & Ped in for the 2016 Me	rrian ual Reporting tober 1º of each y extran Education		2. What p Hease Min the labe are noticed for the labe are noticed for the labe are noticed for the labe are not the labe are not the labe are not la	Education & Encourage tropics did you work on a table below based on you Completed Paped Table (Mrd.; when; where) provide the collected da you key findings from colle	B Bicycle & Pedestrian sement Program Annual suring the reporting period suring the reporting the suring suring the suring the suring the suring suring the suring the suring the suring suring the suring the suring the suring the suring suring the suring th	Reporting  17  lects. You may expand the Control of Con



# **Education & Encouragement - Example Projects**

#### Safe Routes to School (SRTS)

- SRTS events: pop-up demonstration, walking school bus, Walk n' Roll days, in-class bike/pedestrian education, parent train the trainer, helmet fittings
- SRTS individual school program and activity plans development
- Pre-K Education opportunities: Learn to Ride Balance Bikes
- Grade 1: Advanced Pedestrian Training
- Grade 2: Scooter Training and Traffic Understanding
- Grade 3 & 4: Helmet Safety Training
- Grade 4: Bike Rodeo
- Grade 5 & 6: Middle School Cycling Proficiency
- Grade 7 & 8: Train the Trainer on Helmet Safety
- High School: Implementation into Life Fitness Course
- SRTS teacher education, public meetings, online engagement & outreach Survey
- SRTS outreach & education standalone website, plans, maps, brochures and incentives

### **Marketing and Distribution of Incentives**

- Creation and distribution of marketing materials and incentives, such as citywide/countywide maps, bike helmets, bike lights, and/or reflective safety items.
- Development of a Bicycle Friendly Business Program.

### **Community Engagement / Safety Education Programs**

- Mobility Information Kiosk E-Bike (M.I.K.E) Community Engagement Pilot at parks, schools and other public space.
- Adult bicycle education classes
- Adult education classes videos
- Licensed Cycling Instructor training for community members
- Vision Zero Safety Education Campaign
- Bike/walk counts at specific hot spots
- Pedestrian safety: provide expanded crossing guard hours at schools

### **Special Bicycle/Pedestrian Events**

- Bike valet at downtown weekly live events during summer
- Bike to Work Day
- Bike to School Day
- Open Streets Events
- Fall Bike Fests: develop bike challenges and purchase incentives
- Family Fun Bike Night Event

# **Education & Encouragement - Example Metrics**

Member Agencies <u>must</u> propose at least one metric per project based on the project goal(s). We identified four main categories of proposed metrics:

# 1. Project Reach

- Number of participants/volunteers
- Number of schools/students/teachers/parents/staff/business participating
- Number of views or downloads on the map/website/videos/flyers
- Number of courses offered
- Number of campaign goals and activities developed
- Number of survey respondents
- Number of materials/incentives distributed

# 2. Behavioral or Attitude Change

- Number/rates of parents/caregivers who would allow their students to actively commute to school, by school.
- Before/after data of respondents' feedback on the safety education campaign
- Participants have a more positive opinion of bicycling and feel more confident bicycling after taking courses
- Pop-up survey asking viewers about how they use the map, bicycling habits, and if the map changed their behavior.
- Rates of participants reporting 60 minutes of exercise or more and % of bicyclists, measured by post-event surveys
- Collision analysis reporting

### 3. Mode Shift

- · Rates of students walking and biking to school
- Number of bikes parked and percentage change over time
- Number of pedestrians/cyclists counted at hot spots/nearby school intersections
- Survey results of commuting mode change

### 4. Equity

- Number of SRTS activities offered per school
- Number of identified pick-up/drop-off locations or routes designed per school
- Number of visits/events per school/area
- Number of written testimonials letters of appreciation from institutional and school leaders

# Capital Projects – Program Structure

### **ALLOCATION**

- Competitive grant see "Program Progress" on the next page.
- 10-year cycle with funds allocated every two years.
- Allocation will be based on project ranking, funding availability and project readiness.
- Call for projects will be posted on:
   https://www.vta.org/programs/congestion-management-program/grants

### PROJECT ELIGIBILITY

- 2016 Measure B Eligible
  - Application must identify source of eligibility
    - Attachment A of 2016 Measure B
    - Countywide Bicycle Plan, etc.
- Complete Streets Reporting Requirement Attached
- Grant request ≥ \$50,000

### **PROJECT CRITERIA**

Criteria		<b>Max Points</b>
Connections to/Serves Schools, Transit or Employment Centers		20
Gap Closure/Crosses Barriers		20
Safety		20
ADA Access or Convenience/Comfort		20
Project Readiness/Project Delivery		10
Non-2016 Measure B Contribution		10
Community Engagement		5
Current or Projected Usage		10
Targets Populations with Specific Needs		10
Tiebreaker: Geographic Distribution		-
	TOTAL	125



# Capital Projects – Program Process

### **DEVELOPMENT OF A 10-YEAR PRIORITY LIST**

The process may repeat up to three times for 30-year program duration.

At the beginning of 5<sup>th</sup> year,
Program Office will review the
program

Program Office releases a call-for-projects

VTA Board adopts the 10year priority list Project sponsors submit applications

Scoring Committee evaluates applications

Program Office develops a fiscally-constrained 10-year project list based on project ranking and funding availability

# Capital Projects FY2020 - FY2030 10-Year Fiscally Constrained List

(Adopted by VTA Board in June 2020.)

Rank	Primary Sponsor	Project Name	Request (\$M)	Recommended (\$M)	Remaining Available (\$M)	Funded?
1	Mountain View	El Camino Real Pedestrian & Bicycle Improvements in Mountain View	\$ 4.00	\$4.00	\$ 76.0	Fully Funded
2	Santa Clara	Lafayette Street Class IV Bikeway	\$ 1.20	\$1.20	\$ 74.8	Fully Funded
3	San Jose	Guadalupe River Trail Extension to Almaden	\$ 5.40	\$ 5.40	\$ 69.4	Fully Funded
4	San Jose	Thompson Creek Trail	\$ 2.41	\$ 2.41	\$ 67.0	Fully Funded
5	VTA	Bernardo Avenue Undercrossing	\$ 18.00	\$ 18.00	\$ 49.0	Fully Funded
6	Los Gatos	Bicycle and Pedestrian Overcrossing over Highway 17	\$ 2.75	\$ 2.75	\$ 46.2	Fully Funded
7	San Jose	Five Wounds Trail from Story Road to Mabury Road	\$ 4.14	\$ 4.14	\$ 42.1	Fully Funded
8	Cupertino	Junipero Serra Trail, Central Segment	\$ 4.19	\$ 4.19	\$ 37.9	Fully Funded
9	San Jose	Coyote Creek Trail Completion	\$ 6.88	\$ 6.88	\$ 31.0	Fully Funded
10	San Jose	Willow-Keyes (Lelong St - 3rd St) Complete Streets Project	\$ 7.05	\$ 7.05	\$ 24.0	Fully Funded
11	Cupertino	Junipero Serra Trail, East Segment	\$ 1.94	\$ 1.94	\$ 22.0	Fully Funded
12	Los Gatos	Winchester Boulevard Complete Streets Final Design	\$ 1.74	\$ 1.74	\$ 20.3	Fully Funded
13	Mountain View	Stevens Creek Trail Extension to W. Remington Drive and MVHS	\$ 4.80	\$ 4.80	\$ 15.5	Fully Funded
14	San Jose	Los Gatos Creek Trail Gap Closure	\$ 2.59	\$ 2.59	\$ 12.9	Fully Funded
15	Sunnyvale	Stevens Creek Trail Extension (W Remington Dr to W Fremont Ave) (1)	\$ 24.10	\$ 3.50	\$ 9.4	Partially Funded
16	Los Gatos	Kennedy Road Sidewalk and Class II Bike Lanes	\$ 0.83	\$ 0.83	\$ 8.6	Fully Funded
17	VTA	Bascom Complete Street Improvements (Hamilton to I-880)	\$ 6.84	\$ 6.84	\$ 1.7	Fully Funded
18	Los Gatos	Los Gatos Creek Trail Connector to Highway 9 (2)	\$ 2.99	-		
19	Santa Clara	Saratoga Creek Trail (Homeridge Park to Central Park) Project (2)	\$ 2.65	-		
20	Cupertino	Carmen Road Pedestrian/Bicycle Bridge (2)	\$ 2.84	-		
21	San Jose	King Road Complete Streets Project (2)	\$ 3.30	-		
22	Santa Clara	Kifer/Walsh Class IV Bikeway (2)	\$ 2.70	-		
23	Morgan Hill	Madrone Channel Trail Improvements - Phase 2	\$ 0.34	\$ 0.34	\$ 1.4	Fully Funded
24	San Jose	Lower Guadalupe River Access Ramps (2)	\$ 2.47	-		
25	Cupertino	Stevens Creek Blvd Class IV Separated Bikeway (2)	\$ 3.16	-		
26	VTA	Homestead Road Safe Routes to School Improvements	\$ 1.17	\$ 1.17	\$ 0.2	Fully Funded
	Fisca	ally Constrained List - Total Funds Recommended		\$ 79.8		

#### Notes:

- 1. Project will be partially funded for Environmental Clearance and Design phases.
- $2.\ Projects\ cannot\ be\ fully\ funded\ due\ to\ limited\ available\ funds.$



# Planning Studies – Program Structure

### **ALLOCATION**

- Competitive grant see "Program Progress" on the next page.
- Funds are allocated every two years.
- Allocation will be based on project ranking, funding availability and project readiness.
- Call for projects will be posted on: <a href="https://www.vta.org/programs/congestion-management-program/grants">https://www.vta.org/programs/congestion-management-program/grants</a>

### PROJECT ELIGIBILITY

- 2016 Measure B Eligible
  - Identify source of eligibility
    - Attachment A of 2016 Measure B
    - Countywide Bicycle Plan, etc.
- Complete Streets Reporting Requirement Attached
- Grant request ≥ \$50,000

### **PROGRAM CRITERIA**

Criterion	Max Points
Community Engagement	20
Connections to Schools, Transit or Employment Centers	20
Gap closure	20
Safety	20
Targets Communities of Concern	15
Non-2016 Measure B Contribution	5
Tiebreaker: Geographic Distribution	-
	100



# Planning Studies – Program Process

### **DEVELOPMENT OF PROJECT PRIORITY LIST**

Program Office will monitor the program and review the grant criteria as needed.

Program Office releases a call-for-projects every two years

VTA Board adopts the recommended projects

Member agencies submit applications

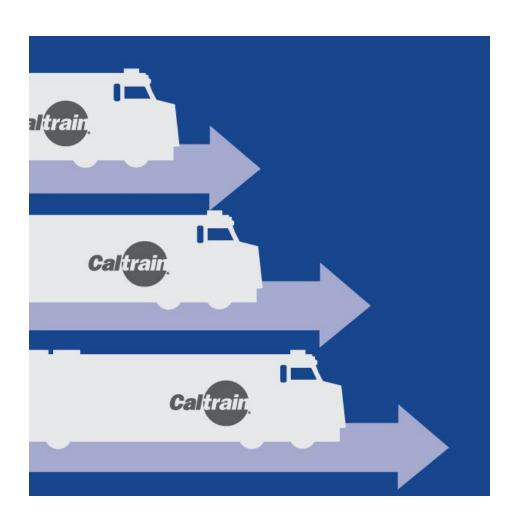
Program Office develops a priority list of recommended projects based on project ranking and funding availability

Scoring Committee evaluates applications

# Planning Studies: FY2020 – FY2021 Program of Projects

Ranking	Project Name	Project Sponsor	Project Description	Estimated Total Project Cost	2016 MB Funding
1	St. John Bike/Pedestrian Bridge Feasibility Study & Designs	San Jose	Feasibility study of a new bike and pedestrian bridge and associated bicycle route (St. John St. from 13th St. to 28th St) over Coyote Creek.	\$ 400,000	\$ 360,000
2	East Channel Trail Study	Sunnyvale	Planning of a 5.78-mile bicycle/pedestrian facility between Bay Trail and Homestead Road.	\$ 2,830,000	\$ 830,000
3	Monroe Street Class II Buffered Bicycle Lane Study	Santa Clara	Planning of Class II buffered bicycle lanes on Monroe Street from Lawrence Expressway to San Tomas Expressway.	\$ 200,000	\$ 140,000
4	Walsh Avenue Class IV Bikeway Study	Santa Clara	Planning of Class IV bikeway on Walsh Avenue from Bowers Avenue to Lafayette Street.	\$ 200,000	\$ 140,000
5	De La Cruz Boulevard Class IV Bikeway Study	Santa Clara	Planning of Class IV bikeway on De La Cruz Blvd. from Central Expressway to Alviso St, Martin Ave from Lafayette St to De La Cruz Blvd, and Coleman Ave from De La Cruz Blvd to Brokaw Rd.	\$ 250,000	\$ 175,000





# Caltrain Corridor Capacity Improvements

- General Guideline
- Project Oversight

### General Guideline

### **ELIGIBLE PROJECTS**

- Increased Caltrain service to Morgan Hill and Gilroy, station improvements, level boarding, extended platform and service enhancements
- Caltrain Modernization2.0

### **REQUIREMENTS**

- Partner contributions for station improvements, level boarding, extended platforms and service enhancements for Caltrain Modernization 2.0 must be secured prior to allocation of Santa Clara County's contribution.
- Comply with VTA
   Complete Streets
   reporting requirements.
- All collateral material will be required to display a 2016 Measure B logo.

### **ESTIMATED FUNDING**

4.98% of Program Tax
 Revenues



# **Project Oversight**

### **HIGH LEVEL OF OVERSIGHT**

 Level of oversight will depend on project cost and 2016 Measure B funding. Most projects are likely to require high to medium levels of oversights.


### **DOCUMENT CHECKLIST**

Cost Estimate by Phase and by Cost Type
Capital Project Complete Streets Checklist
Project Management Plan
Funding Plan
Quarterly Progress Reports
Reimbursement Request (ongoing)

Requirement	High Oversight	
Executed Agreement	Per project phase	
Complete Streets Checklist	Per project phase	
Project Management Plan	Required	
Develop with VTA	✓	
Staffing Plan	✓	
• Schedule	✓	
Contracting Plan	✓	
Risk Assessments	✓	
Funding Plan	Required	
Project Team Meetings	Monthly	
Written Progress Reports	Quarterly	
Submit Invoices	Monthly	
Present at VTA Committees as needed	Required	

# Caltrain Grade Separation

- <u>General Guideline</u>
- Project Oversight

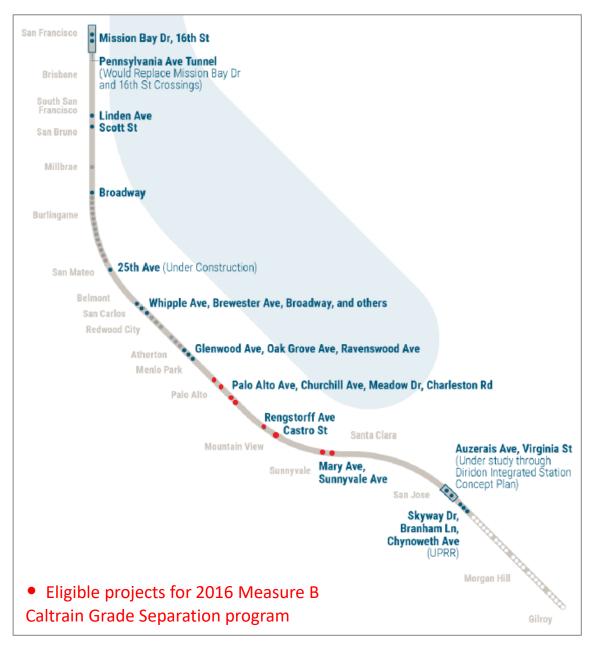




### General Guideline

### **ELIGIBLE PROJECTS**

- Grade separation project along the Caltrain corridor in the cities of Sunnyvale, Mountain View, and Palo Alto. Eight eligible projects are identified:
  - Mary Avenue
  - 2. Sunnyvale Avenue
  - 3. Rengstorff Avenue
  - 4. Castro Street
  - Palo Alto Avenue
  - 6. Churchill Avenue
  - 7. Meadow Drive
  - 8. Charleston Rd





### General Guideline

### **REQUIREMENT**

- All project sponsors must apply to the State §190 Grade Separation Program.
- Each project will require a minimum of 10% non-2016 Measure B contribution.
- All projects must follow VTA's Complete Streets Reporting Requirements.
- All collateral material will be required to display a 2016 Measure B Logo.

### **DISTRIBUTION**

- As candidate projects move forward in readiness (ability to expend Measure funds), the project sponsor will submit request for funding.
- Funds will be allocated to projects that most costeffectively utilize 2016
   Measure B funding.
- Funds will be distributed on a reimbursement basis.

### **ESTIMATED FUNDING**

• 11.11% of Program Tax Revenues



# **Project Oversight**

### **HIGH LEVEL OF OVERSIGHT**

 Caltrain will also conduct its oversight on the projects.

### **DOCUMENT CHECKLIST**

Submit the following document per project:

Request for funding
Capital Project Complete Streets Checklist
Project Management Plan
Funding Plan
Quarterly Progress Reports
Reimbursement Request (ongoing)

	High Oversight
Executed Agreement	Per project phase
Complete Streets Checklist	Per project phase
Project Management Plan	Required
Develop with VTA	✓
Staffing Plan	✓
• Schedule	✓
Contracting Plan	✓
Risk Assessments	✓
Funding Plan	Required
Project Team Meetings	Monthly
Written Progress Reports	Quarterly
Submit Invoices	Monthly
Present at VTA Committees as needed	Required



# County Expressways

- General Guideline
- Project Oversight

### General Guideline

### **ELIGIBLE PROJECTS**

- Only projects and programs currently listed on 2016
   Measure B Attachment C are eligible.
- Project timelines will be developed based on the County Expressway PAB adopted criteria, which includes the following:
  - Project readiness
  - Complexity
  - Geographic balance and public impact
  - Timing of other funding sources
  - Additional factors
    - Safety
    - Public support
    - Gap closures

### **DISTRIBUTION**

- VTA Board of Directors will allocate funding on a 2-year cycle.
- As candidate projects move forward in readiness (ability to expend funds), the County of Santa Clara will submit request for funding.
- Funds will be available on a reimbursement basis.

### **ESTIMATED FUNDING**

• 11.90% of Program Tax Revenues

# **Project Oversight**

# HIGH - MEDIUM LEVEL OF OVERSIGHT

- Lawrence Expressway project: high oversight
- Other expressway projects with less than \$10M grant funding will have medium oversight

#### **DOCUMENT CHECKLIST**

Submit the following documents per project:


Request for funding
Cost Estimate by Phase and by Cost Type
Capital Project Complete Streets Checklist
Project Management Plan
Funding Plan
Quarterly Progress Reports
Reimbursement Request (ongoing)

	High Oversight	Medium Oversight
Executed Agreement	Per project phase	Per project phase
Complete Streets Checklist	Per project phase	Per project phase
Project Management Plan	Required	Required
• Develop with VTA	✓	Optional
Staffing Plan	✓	✓
• Schedule	✓	✓
Contracting Plan	✓	✓
Risk Assessments	✓	✓
Funding Plan	Required	Required
Project Team Meetings	Monthly	Quarterly, at minimum
Written Progress Reports	Quarterly	Quarterly
Submit Invoices	Monthly	Quarterly, at minimum
Present at VTA Committees as needed	Required	Required



# Highway Interchanges

- General Guideline
- Project Oversight





## General Guideline

#### **ELIGIBLE PROJECTS**

- Only VTA, Caltrans and Member Agencies can serve as an implementing agency.
- Only projects and programs currently listed on 2016 Measure B Attachment B are eligible.

#### **DISTRIBUTION**

- VTA Board of Directors will allocate funding on a 2-year cycle.
- Funds will be distributed through two programs:
  - 1) Capital projects
  - 2) Noise abatement
- Funds will be available on a reimbursement basis.

#### **ESTIMATED FUNDING**

• 11.90% of Program Tax Revenues

# **Project Oversight**

# HIGH - MEDIUM LEVEL OF OVERSIGHT

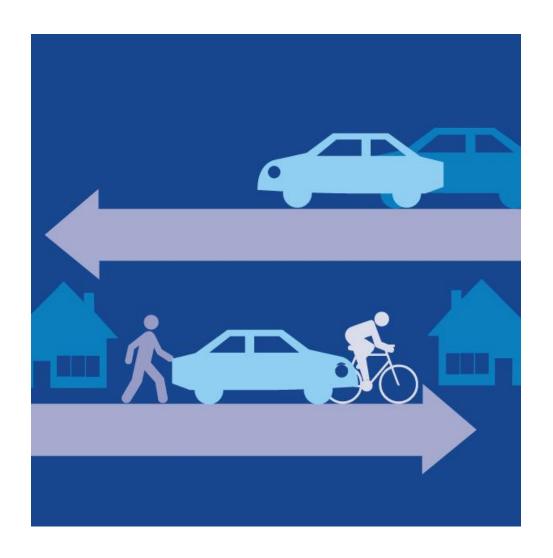
• Level of oversight will depend on project cost and 2016 Measure B funding.

#### **DOCUMENT CHECKLIST**

Submit the following documents per project:

- Request for Funding
- ☐ Cost Estimate
- ☐ Capital Project Complete Streets Checklist
- Project Management Plan
- ☐ Funding Plan
- Quarterly Progress Reports
- ☐ Reimbursement Request (ongoing)

	High Oversight	Medium Oversight
Executed Agreement	Per project phase	Per project phase
Complete Streets Checklist	Per project phase	Per project phase
Project Management Plan	Required	Required
• Develop with VTA	✓	Optional
• Staffing Plan	✓	✓
• Schedule	✓	✓
Contracting Plan	✓	✓
Risk Assessments	✓	✓
Funding Plan	Required	Required
Project Team Meetings	Monthly	Quarterly, at minimum
Written Progress Reports	Quarterly	Quarterly
Submit Invoices	Monthly	Quarterly, at minimum
Present at VTA Committees as needed	Required	Required



# Local Streets & Roads

- Program Structure
- Program Process
- <u>Annual Documentation</u>

# Local Streets & Roads – Program Structure

#### **ALLOCATION**

- 1. Santa Clara County allocation
- Based on Santa Clara County road and expressway lane mileage percentage of total roadway mileage in county
- 2. Cities in Santa Clara County
- Based on population percentage of total population of Santa Clara County less unincorporated Santa Clara County population.

#### **REQUIREMENTS**

- Submit required annual project documents.
- All projects must comply with VTA's Complete
   Streets Reporting Requirements.
- All collateral material will be required to display a 2016 Measure B logo.
- Agencies will submit project updates to VTA on a regular basis.
- Present updates to the 2016 Measure B
   Citizen's Oversight Committee as needed.

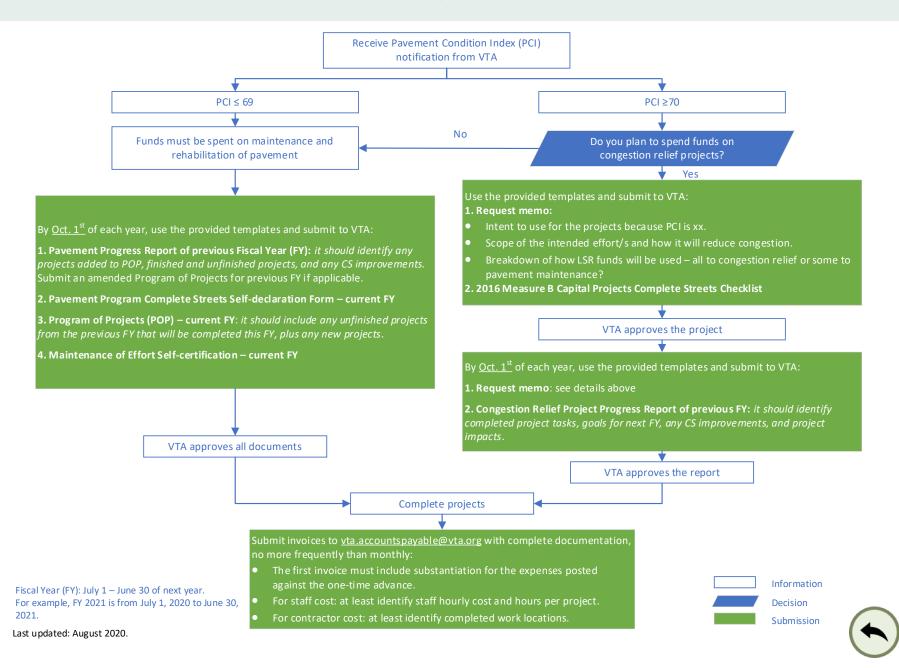
#### **ELIGIBLE ACTIVITIES**

- Any phase (including but not limited to planning, construction, etc.) and any cost of the maintenance, rehabilitation, reconstruction, minor improvements of, minor enhancements of, and preservation of multi-modal roadway infrastructure.
- ✓ Implementation of "Complete Streets" elements.
- ✓ If the Member Agency has a Pavement Condition Index ("PCI") of 70, it may use funds for other congestion relief projects as permitted by 2016 Measure B.

#### **ESTIMATED FUNDING**

• 19.05% of Program Tax Revenues.

## Local Streets & Roads – Program Process




## Local Streets & Roads – Annual Documentation

#### **DOCUMENT CHECKLIST**

- 1. Submit the following if you spend any LSR funds on pavement program (due Oct 1<sup>st</sup> of each year):
- Pavement Progress Report for previous FY
- Annual Program of Projects
- Annual Maintenance of Effort
- Annual Complete Streets Self-declaration form
- 2. Submit the following if you spend any LSR funds on a congestion relief project (due Oct. 1 of each year):
- Request memo to use funds on congestion relief
- ☐ Capital Projects Complete Streets Checklist
- Congestion Relief Progress Report For Previous FY
- 3. Reimbursement Request (ongoing):
- Cover letter (could be your standard format)
- Identify the fiscal year for request, allocation amount and balance
- Identify the pavement projects and locations completed
- Consultant/vendor invoices: you must identify that it is for the pavement effort and include proof of payment
- Staff costs: Identify information of staff/position, hours, rate and date, per pavement project. Format can be your standard accounting system format, but not in excel file.

#### **TEMPLATES LOOK LIKE THIS:**

Pavement Program:



1. Instruction	
	format to <u>2016MeasureB@vfa.org</u> by October 1 <sup>st</sup> of each year to agementImaintenance progress update for the 2016 Measure B Loc rogram.
2. General informatio	n
Jurisdiction	
Date of Submittal	
Contact - Name/Title	
Email	
Phone	
Allocation to date	
Reimbursement received to date	
Remaining allocation	
Reporting period (For example: July 1, 2017 – June 31, 2020)	
<ol><li>Pavement Progress</li></ol>	s Report
	emove any projects on the proposed Program of Projects? nit the amended Program of Projects with justifications.
	e the proposed Program of Projects for this reporting period?
	y completed the Program of Projects, you may include a separate releted projects and locations.


Congestion Relief:

2016 Measure B Complete	Streets Checklist		July 2020 Ver.02.1
INSTRUCTIONS			
Povement programs to     Program Self-Declars     Submit form to VTA w.	Local Streets and Roads fund- unded by 2016 Measure B Lo- tion Form. then requesting funding. Sub- d education/encouragement pr	Heasure & funding and congest is. cal Streets and Roads should ut all an updated form with each re- rograms funded by 2016 Measu	se the Pavement ow funding request.
IMPORTANT NOTES			
Electronic signatures ophical character reconstruction from the country of t	gnition and tag the signature a dufsites/default/files/signature in Microsoft Word, please ure "Enable Accessibility and i or preserve the documents acception of achments (i.e. project map, for dip made accessible and have	is hand-written, please convert appropriately. Follow the steps in the page ada accessibility pdf. Go to "File" and "Save as Ado Reflow with Tagged Adobe PDF.	in be PDP". Click on P" is on. Do <u>not</u> print to
PART 1: SPONSOR II	FORMATION		
Project Sponsor(s)  Person to contact regard  Name & Title  Email  Phone			
PART 2: PROJECT IN	FORMATION		
Project limits ☐ map is attached  Project purpose &			
Project description (whst?) Se brief.			
MAAGING B	1	•	Yaday Transportation Authority Statistics fail mass pix

2016 Measure B Local Streets & Roads Roadway Congestion Relief Project Annual Reporting		
I. Instruction		
ubmit this form in PDF for rovide a congestion relief ; loads (LSR) program.	mat to 2016MeasureB@vta.org by October 1 <sup>st</sup> of each year to project progress update for the 2016 Measure B Local Streets &	
2. General information		
Jurisdiction		
Date of Submittal		
Contact - Name/Title		
Email		
Phone		
Allocation to date		
Reimbursement received to date		
Remaining allocation		
Reporting period (For example: July 1, 2017 – June 31, 2020)		
<ol> <li>Congestion Relief Pro</li> </ol>	oject Progress Report	
<ol> <li>What project tasks You may include a s</li> </ol>	did you complete during the reporting period? eparate attachment of completed project tasks.	

# State Route 85 Corridor

- <u>General Guideline</u>
- Project Oversight





## General Guideline

#### **ELIGIBLE PROJECTS**

- New transit and congestion relief projects on SR 85, including a new transit lane from SR 87 in San Jose to U.S. 101 in Mountain View.
- SR 85 Noise abatement program
- SR 85 study of transportation alternatives that include, but are not limited to, Bus Rapid Transit with infrastructure, Light Rail Transit, and future transportation technologies that may be applicable.

#### **DISTRIBUTION**

- VTA Board of Directors will allocate funding on a 2-year cycle.
- Funds will be available on a reimbursement basis.

#### **ESTIMATED FUNDING**

5.5% of Program Tax Revenues

# **Project Oversight**

#### **LEVEL OF OVERSIGHT**


 Level of oversight will depend on project cost and 2016 Measure B funding. Most projects are likely to require high to medium levels of oversights.

#### **DOCUMENT CHECKLIST**

Submit the following documents per project:

- Cost Estimate
- ☐ Capital Project Complete Streets
  Checklist
- Project Management Plan
- Funding Plan
- Quarterly Progress Reports

		Medium	
	High Oversight	Oversight	Low Oversight
Executed Agreement	Per project phase	Per project phase	Per project phase
Complete Streets Checklist	Per project phase	Per project phase	Per project phase
Project Management Plan	Required	Required	Required
• Develop with VTA	$\checkmark$	Optional	Optional
Staffing Plan	$\checkmark$	$\checkmark$	$\checkmark$
• Schedule	$\checkmark$	$\checkmark$	$\checkmark$
Contracting Plan	✓	✓	✓
Risk Assessments	✓	✓	✓
Funding Plan	Required	Required	Required
Project Team Meetings	Monthly	Quarterly, at minimum	Semi-annually, at minimum
Written Progress Reports	Quarterly	Quarterly	Quarterly
Present at VTA Committees as needed	Required	Required	Required



# Transit Operations

- General Guideline
- Innovative Transit Service Models
  - Program Structure
  - Program Process
- Enhance Core Network
- Expand Mobility & Affordable Fares
- Improve Amenities



# Transit Operations Program General Guideline

#### **PROJECT ELIGIBILITY**

Only projects that are currently listed in the 2016 Measure B resolution Attachment D are eligible:

- Expand Mobility & Affordable Fares
- 2. Enhance Core Network
- Innovative Service Transit Models
- 4. Improve Amenities

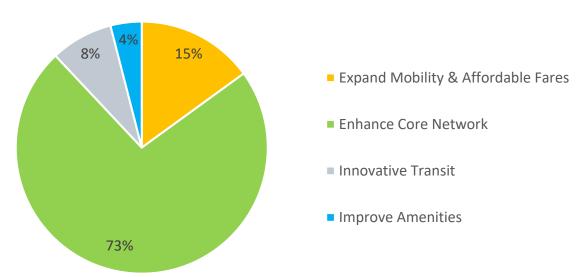
#### **DISTRIBUTION**

 Funds will be distributed on a 2-year cycle.

#### **ESTIMATED FUNDING**

7.9% of Program Tax Revenues

Breakdown of Transit Operations Subcategory Funding



## Innovative Transit Service Models – Program Structure

#### **ALLOCATION**

- Competitive grant see "Program Progress" on the next page.
- Call-for-projects occur every two years. It will be posted on: <a href="https://www.vta.org/programs/congestion-management-program/grants">https://www.vta.org/programs/congestion-management-program/grants</a>
- Allocation will be based on project ranking, funding availability and project readiness.

#### **PROJECT ELIGIBILITY**

- Eligible projects are transportation services or models that provide first and last-mile connections to public transit. Planning or feasibility studies are not eligible.
- Project must score at least 75 points out of 110 points.
- Minimum grant request: \$250,000.
- Maximum grant request: 50% of the total available funds per call for projects per cycle.

#### **PROGRAM CRITERIA**

Criterion	Max Points
Innovative service/business model	20
First/last mile connections	20
Serves vulnerable/transit-dependent population	20
Affordable service	10
Serves underserved market	10
Project readiness	5
Non-2016 Measure B Contribution	10
Cost-effectiveness	15
TOTAL	110



# Innovative Transit Service Models – Program Process

After first cycle, Program Office will review the program criteria

VTA Board adopts the recommended projects

Program Office releases a call-for-projects

Project sponsors submit applications

Program Office develops a list of recommended projects based on project ranking and funding availability Scoring Committee evaluates applications

## **Enhance Core Network**

#### **PURPOSE**

- To upgrade service frequency on VTA's top core network routes to 15 minutes or faster.
- To improve convenience, reliability, connectivity, ridership, farebox recovery and support local land use plans.
- To improve the quality of transit service for vulnerable, underserved and transit-dependent populations as well as existing riders.
- To attract new riders which would decrease vehicle miles traveled, traffic congestion and pollution.

#### **EXAMPLES**

- Expanding the number of high frequency core routes
- ✓ Expanding the schedule of existing services
- ✓ Enhancing frequency of services during early mornings, evenings and weekends
- ✓ Supporting service changes of core routes

# **Expand Mobility & Affordable Fares**

#### **PURPOSE**

- To develop and expand senior and disabled transportation mobility programs and services.
- To provide mobility options such as coordinated eligibility services and enhanced mobility options in a secure and safe manner for the most vulnerable and underserved residents.
- To establish permanent and augment discount fare programs to increases transit access for low-income, underserved and vulnerable population unable to afford standard fares.

#### **DOCUMENT CHECKLIST**

Submit the following documents:

- Fare sales quarterly report
- TAP program expense annual report

#### **EXAMPLES**

Transit Assistance Program (TAP)



## **Improve Amenities**

#### **PURPOSE**

- To support system wide improvements to VTA bus stops, transit centers and stations
- To increases safety, security, and access with lighting and access improvements

#### **DOCUMENT CHECKLIST**

Submit the following document per project:

- Request for funding
- Capital Project Complete Streets Checklist
- Quarterly Progress Reports

#### **EXAMPLES**

✓ VTA Bus Stop Improvement Program:

New and replacement shelters, lighting, access improvements including safe sidewalk connections, passenger information signs and security.





