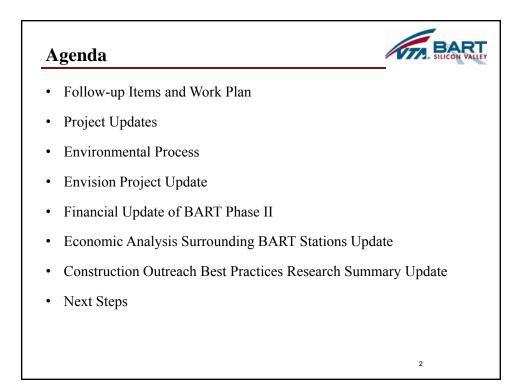
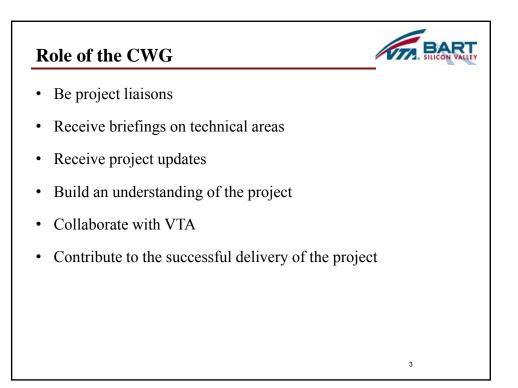
VTA's BART Silicon Valley Phase II Extension

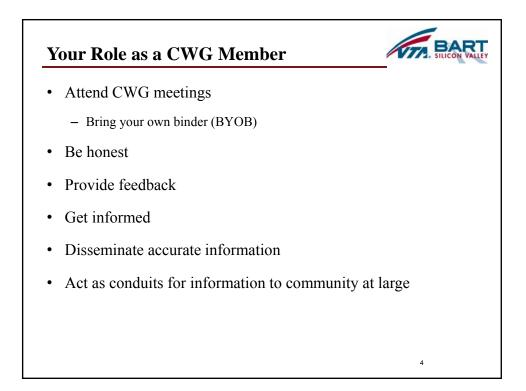
Downtown-Diridon Community Working Group

April 12, 2016

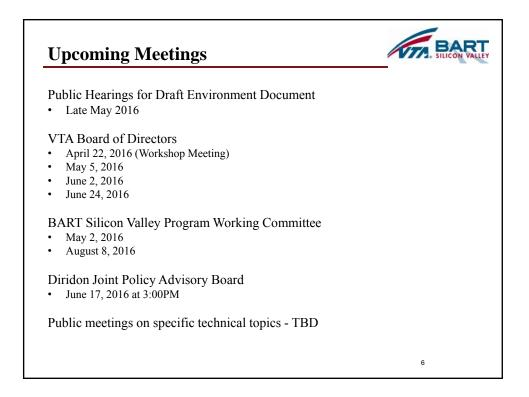


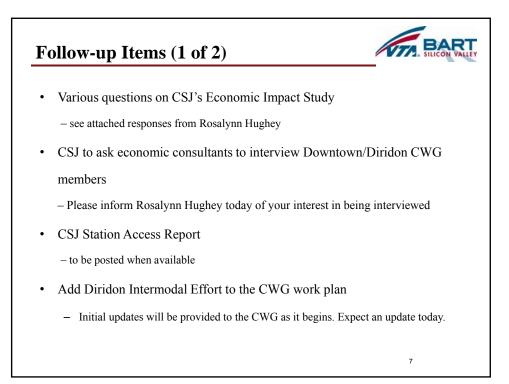


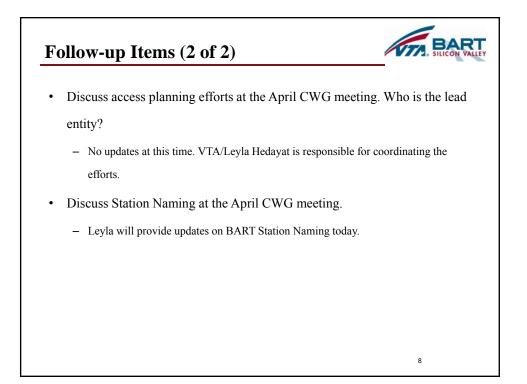


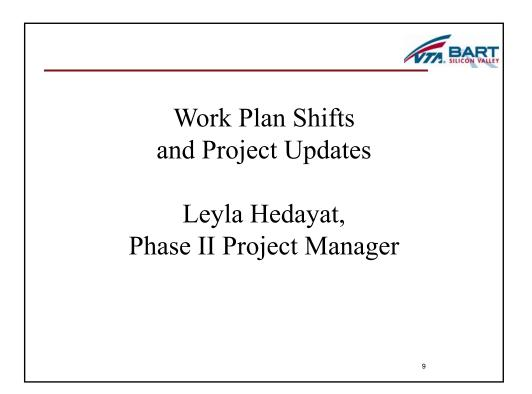


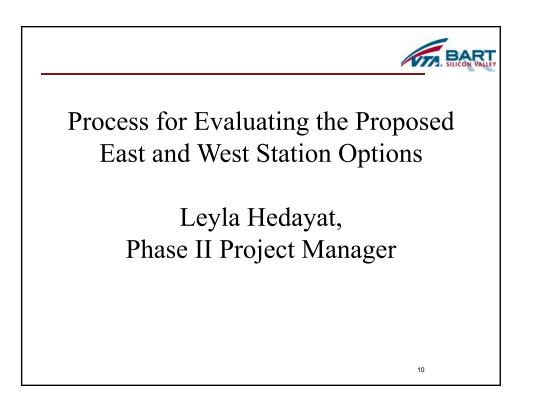
CWG Team Member	Role
Eileen Goodwin	Facilitator
Brent Pearse	Primary Outreach Contact
Leyla Hedayat	Phase II Project Manager
Kevin Kurimoto	Technical Lead
Michael Brilliot	City of San Jose – Planning Liaison
Rosalynn Hughey	City of San Jose – Planning Liaison
Ray Salvano	City of San Jose – DOT Liaison
Jessica Zenk	City of San Jose – DOT Liaison

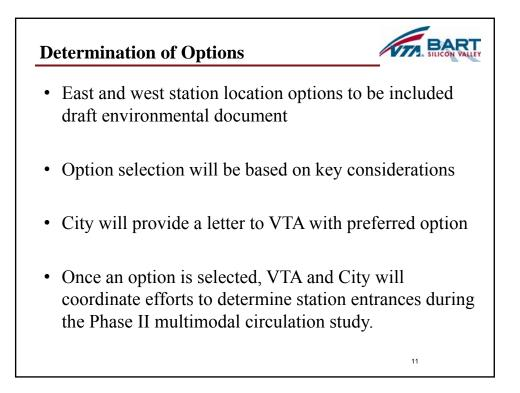


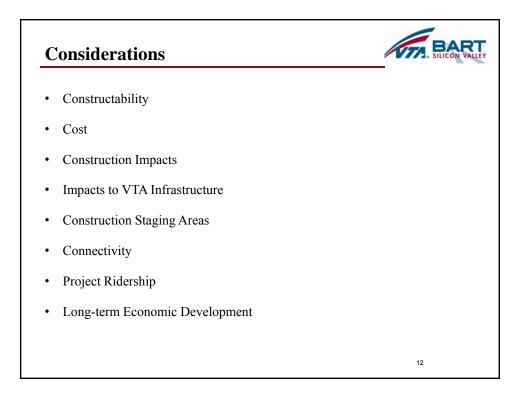












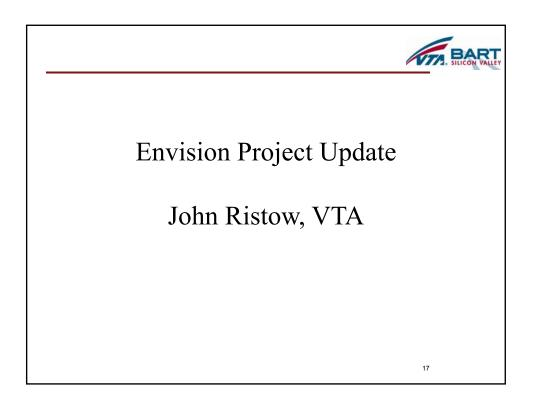




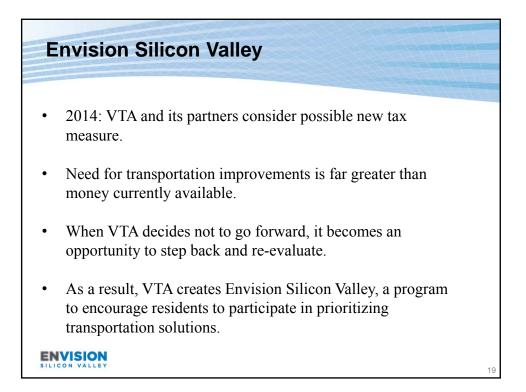


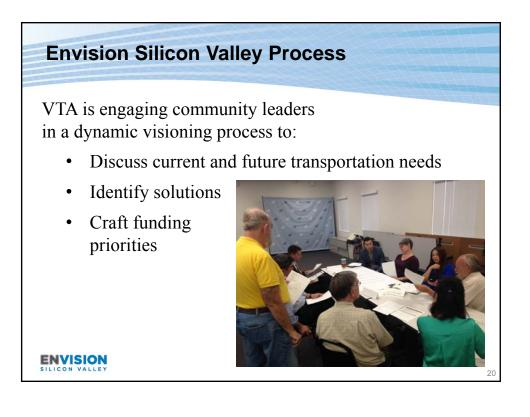




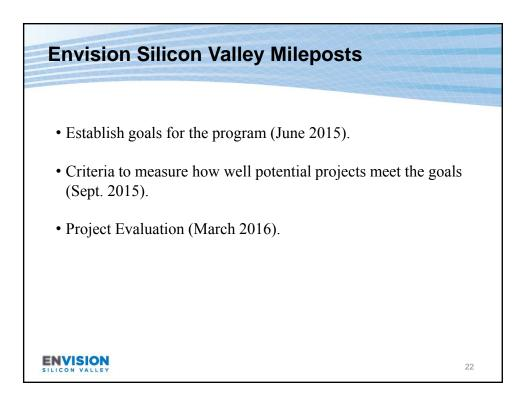


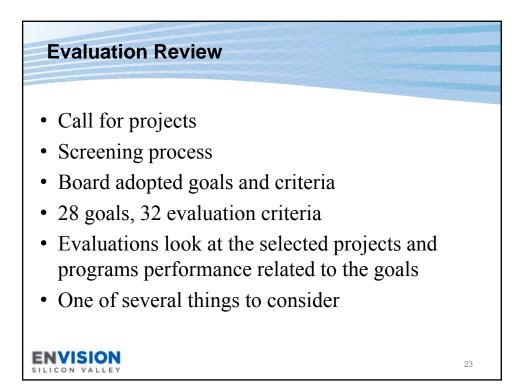





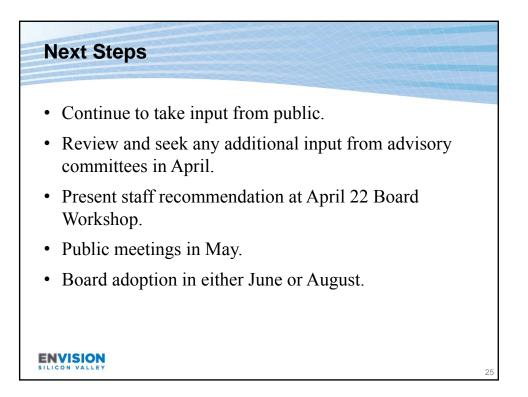











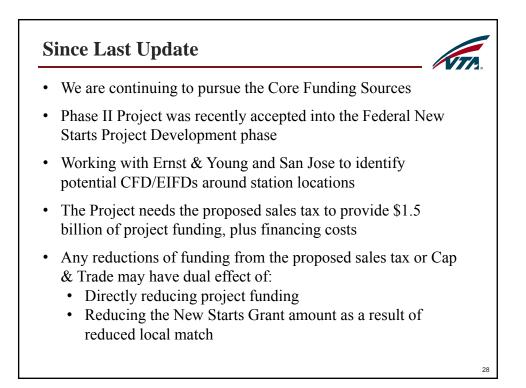


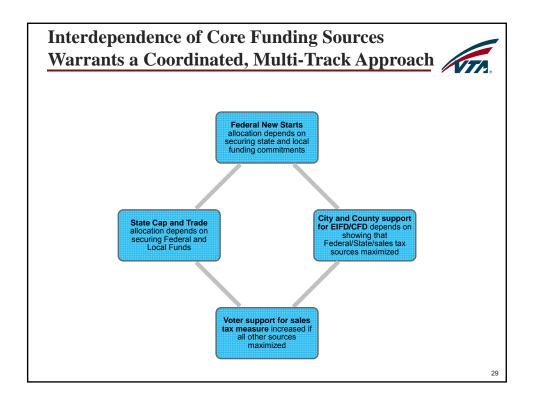


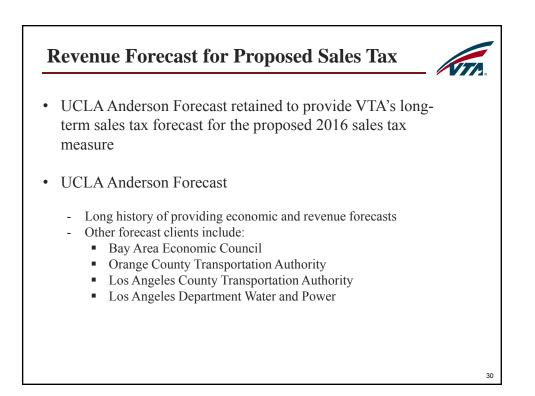
Financial Update

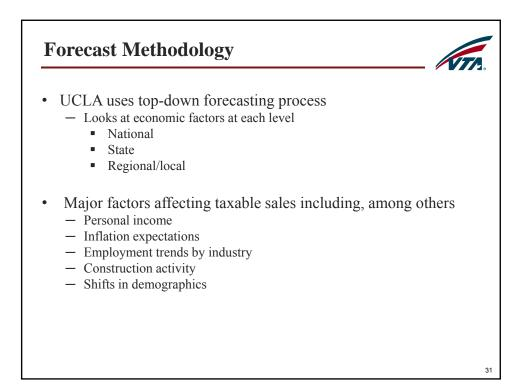
Community Working Group Meeting April 12, 2016

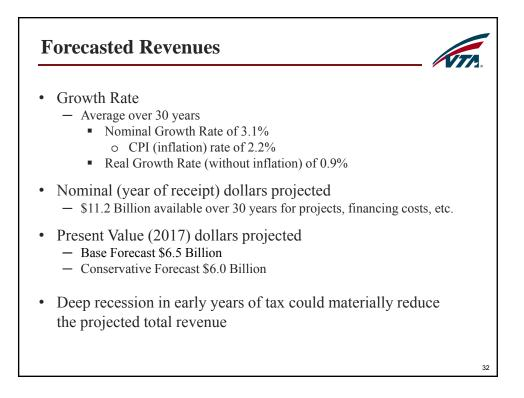


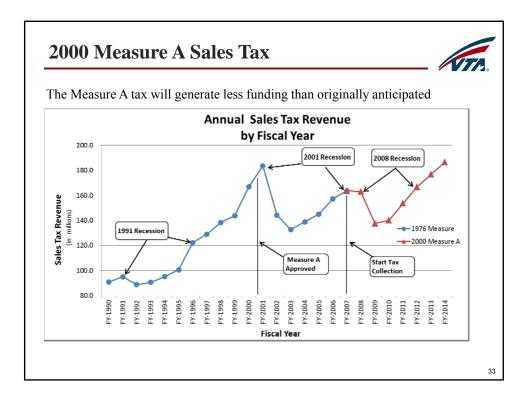


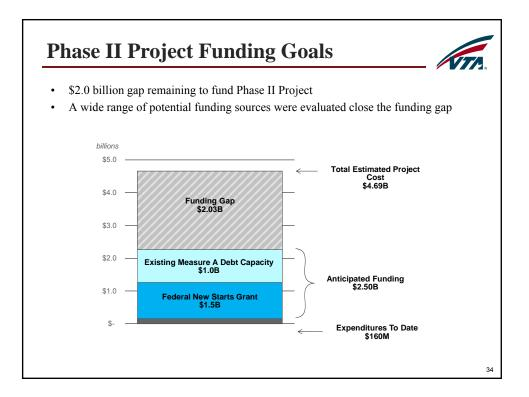









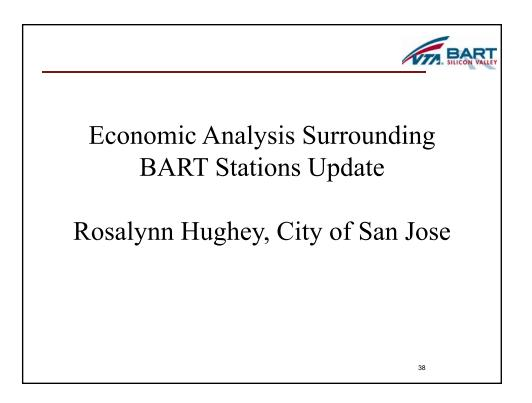







The existing and potential funding sources were prioritized into the follow						
3 categories:						
Category	Number of Sources	Potential Value Range*	Description / Purpose of these Tools			
Core Funding Sources (includes \$2.26B already expended or identified funding)	5 sources	\$1.74B – \$6.50B	VTA may pursue aggressively and immediately to help fund the project.			
Complementary Funding Sources	13 sources	\$260M - \$1.42B	These sources take longer and/or are more complex to develop and implement. VTA may investigate further and/or pursue to provide backup sources of funding.			
Other Funding Sources	15 sources	\$50M - \$572M	VTA may pursue some of these sources in the normal course of business but not rely on these to provide any meaningful funding for the project.			

TA is aggressively pursuing the Core Funding Sources; however uncertainty will remain me time				
U	or the Additional Core Funding are aggressive. Any s be made up by increases above the Target Value for oth			
Funding Status	Source	Target Value		
Spent	Measure A Sales Tax and TCRP	\$160M		
Anticipated	Existing 2000 Measure A Sales Tax	\$1.00B		
Anticipated	FTA New Starts (anticipated)	\$1.50B		
Subtotal Aready Expended + Anticipated Funding		\$2.66B		
Pursue (New)	Sales Tax 2016 Measure X (excludes financing costs)	\$1.50B		
Pursue (New)	Cap & Trade Program (TICRP)	\$750M		
Pursue (New)	Mello Roos Community Facilities Districts (DFD)	\$170M		
Pursue (New)	Enhanced Infrastructure Financing Districts (EIFD)	\$70M		
Subtotal Additional Core Funding		\$2.49B		
Total Core Funding Sources (Compare to \$4.69B extimated Project Cost)		\$5.15B		





BART Phase II Development Impact Study- Update

- Draft Station Area Profiles under review
 - Land Use
 - Demographics
 - Market Overview housing, office, retail
 - > Development Opportunity
 - > Implementation Strategies
- Station Area Profiles finalized May/June

40

